## EchoPulse® LR30

Pulse Radar Liquid Level Transmitter



## **Application**

The general purpose 26 GHz. pulse radar transmitter provides continuous level measurement up to 98.4' (30m) with a 4-20 mA signal output, and is configured via its remote push button display module. The non-contact liquid level sensor is intended for industrial wastewater, municipal storm or sewer lift station, reservoir, river, canal or open channel applications located below or above grade. Select this sensor for challenging process conditions that may include light surface foam or agitation, small trash or plant material, wind, condensation or vapor. Each comes with a 32.8' (10m) cable, mounting bracket and display module. The sensor is designed for bracket mount installation suspended above the liquid level.









#### **Features**

- Rugged IP68 sensor enclosure with 304 SS mounting bracket
- Simple configuration via remote push button display module
- 26 GHz. pulse radar is unaffected by sump process conditions
- Wall mounted display with windowed enclosure rated IP67
- 12" (30cm) dead band enables utilization of the entire sump
- LCD displays level in feet or meters with percent of span bar
- Optional display mode indicates the echo signal return curve
- Auto-temperature compensation for accurate measurement
- Self diagnostics with selectable fail-safe signal outputs
- Recognition, storage and rejection of false echo signal returns

## Success

Industrial and municipal pump lift stations collect and transfer wastewater into treatment. These waste receptacles are very dynamic environments that may contain dirt, grease, oil, agitation, sludge, foam, condensation, chemicals or vapor. Here, a LR30 is mounted to the top side wall of a 16' sump. Its 26 GHz. pulse radar measurement is unaffected by the challenging process conditions.







# EchoPulse® LR30

Pulse Radar Liquid Level Transmitter



## **Specifications**

#### **SENSOR**

**Range:** 12" to 98.4' (30cm to 30m)

 Frequency:
 26 GHz.

 Accuracy:
 ± 3mm

 Dead band:
 12" (30cm)

 Beam angle:
 12°

**Supply voltage:** 16-26 VDC **Max consumption:** 22.5 mA

Signal output:4-20 mA, two-wireSignal invert:4-20 mA, 20-4 mASignal fail-safe:3.9 mA, 20.5 mA, 22 mA

Process temp.: F: -40° to 212°

C: -40° to 100°

Temp. comp.: Automatic

Pressure: Atmospheric

Enclosure rating: IP68

Encl. material: Nylon

Cable type: 6-conductor, shielded

Cable length: 32.8' (10m)
Cable jacket mat.: PVC

Process mount: 304 SS bracket or 1" NPT

#### **DISPLAY**

Display type: LCD, dot matrix
Display units: Feet and meters
Display bar: Percent of span
Display graph: Echo signal curve
Configuration: Push button
Enclosure type: Wall mount
Enclosure rating: IP67

Encl. material: Polycarbonate

Conduit entrance: (2) 1/2" NPT connectors

#### COMMON

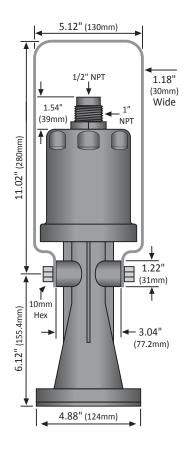
 Memory:
 Non-volatile

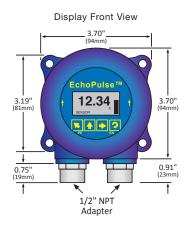
 Storage temp.:
 F: -40° to 176°

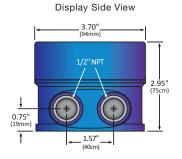
 C: -40° to 80°

Classification: General purpose
Certification: cTUVus, FCC
Compliance: CE, RoHS

## **Dimensions**









## **Ordering**

LR30-0010-10 (1) (2)



### NOTES

- If you want help in selecting a sensor for your application, please go to our website and submit a Level Questionnaire. An engineer will review your requirements and suggest a product solution via email.
- 2) Includes the sensor, bracket, cable and display.